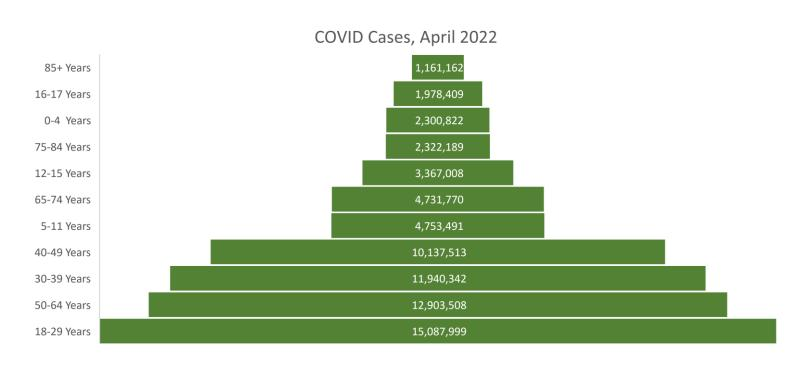
Mental Health Crisis (2020-2022):
A Factbook

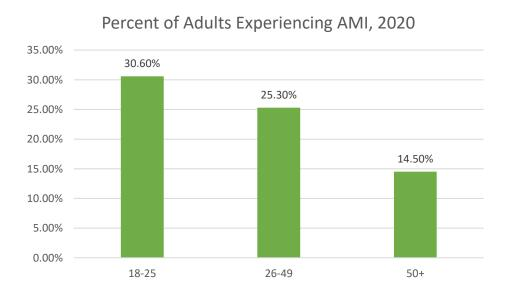
# More than 750 days

have passed since COVID-19 Pandemic shutdowns began in the United States.

Covid continues to negatively impact millions of Americans. Individuals aged 18-29 make up the largest age bracket of current confirmed COVID cases.



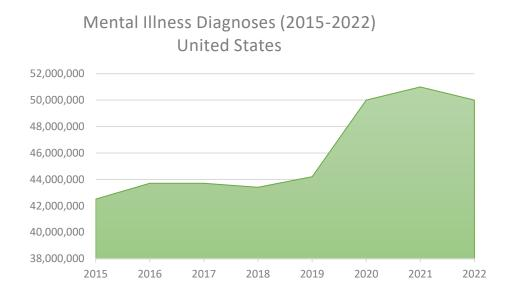
Simultaneously, individuals aged 18-25 have the highest percentage chance of having AMI (any mental illness).



Mental illness diagnoses have increased in each of the 50 states over the last 5 years.

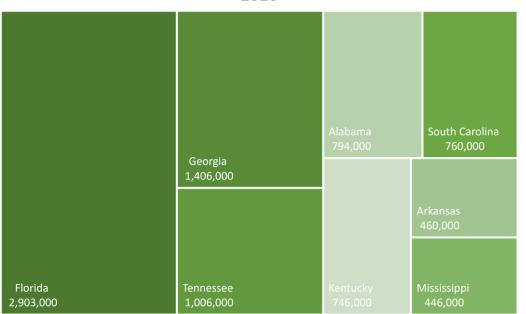
| State          | 2015 Mental Health Illness Diagnoses | 2020 Mental Health Illness Diagnoses |
|----------------|--------------------------------------|--------------------------------------|
| Wyoming        | 85,000                               | 88,000                               |
| North Dakota   | 94,000                               | 116,000                              |
| Alaska         | 94,000                               | 113,000                              |
| South Dakota   | 110,000                              | 112,000                              |
| Delaware       | 133,000                              | 157,000                              |
| Montana        | 157,000                              | 171,000                              |
| Hawaii         | 168,000                              | 185,000                              |
| Rhode Island   | 170,000                              | 187,000                              |
| Maine          | 203,000                              | 223,000                              |
| New Hampshire  | 227,000                              | 221,000                              |
| Idaho          | 243,000                              | 293,000                              |
| Nebraska       | 253,000                              | 257,000                              |
| New Mexico     | 309,000                              | 300,000                              |
| Kansas         | 372,000                              | 442,000                              |
| Nevada         | 387,000                              | 512,000                              |
| Mississippi    | 394,000                              | 446,000                              |
| Iowa           | 402,000                              | 441,000                              |
| Arkansas       | 438,000                              | 457,000                              |
| Connecticut    | 483,000                              | 526,000                              |
| Oklahoma       | 548,000                              | 592,000                              |
| Louisiana      | 634,000                              | 734,000                              |
| South Carolina | 644,000                              | 760,000                              |
| Oregon         | 666,000                              | 783,000                              |
| Alabama        | 691,000                              | 794,000                              |
| Maryland       | 756,000                              | 781,000                              |
| Minnesota      | 777,000                              | 819,000                              |
| Colorado       | 794,000                              | 924,000                              |
| Wisconsin      | 824,000                              | 904,000                              |
| Arizona        | 925,000                              | 1,099,000                            |
| Tennessee      | 988,000                              | 1,006,000                            |
| Massachusetts  | 1,008,000                            | 1,157,000                            |
| Indiana        | 1,014,000                            | 1,125,000                            |
| New Jersey     | 1,107,000                            | 1,122,000                            |
| Virginia       | 1,203,000                            | 1,199,000                            |
| Georgia        | 1,299,000                            | 1,406,000                            |
| Michigan       | 1,373,000                            | 1,469,000                            |
| North Carolina | 1,459,000                            | 1,532,000                            |
| Illinois       | 1,570,000                            | 1,858,000                            |
| Ohio           | 1,778,000                            | 2,112,000                            |
| Pennsylvania   | 1,803,000                            | 1,814,000                            |
| Florida        | 2,630,000                            | 2,903,000                            |
| New York       | 2,638,000                            | 2,802,000                            |
| Texas          | 3,127,000                            | 3,602,000                            |
| California     | 4,997,000                            | 5,864,000                            |

More specifically, the United States experienced a drastic increase in mental illness diagnoses over the course of the pandemic.



Georgia ranks amongst the highest in southeastern states in terms of total population with AMI.

Population Totals of South-Eastern States with Mental Illness, 2020



Kennesaw State Students are no exception to this noted uptrend in mental illness diagnoses.

The number of KSU students experiencing "overwhelming anxiety" has increased by 68% since 2012.

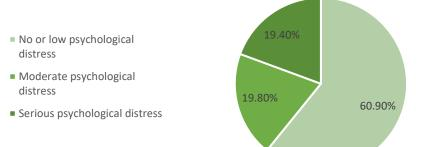
# Percentage of Kennesaw State students experiencing "Overwhelming Anxiety" (2010-2020)



In 2020, nearly 40% of KSU students cited experiencing some degree of psychological distress.

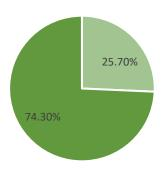
19.4% of those students cited experiencing "serious psychological distress."

## Kessler 6 (K6) Non-Specific Psychological Distress Scores, Kennesaw State Students, 2020



More than 1 in 4 adults with AMI did not receive treatment for their mental illness in 2021.

Population Percentage of Treatment Received for AMI, 2021



■ Adults with AMA not receiving treatment ■ Adults with AMA receiving treatment

Kennesaw State provides up to 16 free counseling sessions each semester (one per week of the semester) to currently enrolled students.

Call 470-578-6600 to make an initial consultation appointment.

### **Personal Counseling**

We offer short-term, goal focused counseling to currently enrolled students. The first step is to call or email the office to schedule an initial consultation. During that meeting, you and the counselor will discuss specific goals, frequency of sessions and the likely length of treatment taking into account your presenting concerns.

If you and the counselor decide that ongoing individual personal counseling is the best course to address your concerns, a future appointment will be scheduled.

Our services are short-term in nature. Many students only need 2-3 sessions to talk about something specific, while others need more. Students are typically seen biweekly or triweekly. Positive outcomes in counseling are often dependent upon the work a student does in between sessions. We encourage our students to practice the skills that are learned and discussed in counseling during the time in between sessions. Common presenting concerns include:

- Anxiety
- Depression
- · Relationship difficulties
- Major/career decision-making difficulties
- · Low self-confidence
- · Concerns related to sexual orientation and identity
- · Excessive concern with eating or body image
- Life-college balance
- · Grief and loss
- · Relational violence and/or sexual assault
- Hopelessness or suicidal thoughts

Please note students under the age of 18 will need parental/guardian consent in order to receive counseling services.



#### Sources:

Journal of Medical Internet Research - Effects of COVID-19 on College Students' Mental Health in the United States: Interview Survey Study

Position Statement 73: College and University Response to Mental Health Crises | Mental Health America

Colleges Face Urgent Need to Respond to National Mental Health Crisis on Campus - Centenary University ™

2020 Prevalence Data | Mental Health America

Building Better Systems of Care People with Mental Health Problems | Commonwealth Fund

• Mental illness in past year U.S. adults by state 2015 | Statista

https://wellness.kennesaw.edu/docs/2010\_Executive\_Summary.pdf

https://wellness.kennesaw.edu/docs/Executive\_Summary\_2012.pdf

https://wellness.kennesaw.edu/docs/NCHA-

II\_WEB\_SPRING\_2014\_KENNESAW\_STATE\_UNIVERSITY\_EXECUTIVE\_SUMMARY\_DATA\_REPORT.pdf

https://wellness.kennesaw.edu/docs/NCHA-

II%20WEB%20SPRING%202016%20KENNESAW%20STATE%20UNIVERSITY%20EXECUTIVE%20SUMMARY%20DATA%20REPOR T.pdf

https://wellness.kennesaw.edu/docs/NCHA-

II%20WEB%20SPRING%202018%20KENNESAW%20STATE%20UNIVERSITY%20EXECUTIVE%20SUMMARY.PDF

https://wellness.kennesaw.edu/docs/NCHA%20III%20SPRING%202020%20KENNESAW%20STATE%20UNIVERSITY%20INSTITUTIONAL%20EXECUTIVE%20SUMMARY.pdf

https://counseling.kennesaw.edu/services/index.php